

### شركة بوبيان للبتروكيماويات شمطه **BOUBYAN PETROCHEMICAL Co. (K.S.C.P)**

Date: 29 August 2022 Ref: CSFO/076/HT - NA

التاريخ: 29 أغسطس 2022 المرجع: CSFO/076/ HT - NA

To: Boursa Kuwait

السادة / بورصة الكويت المعترمين

Dear Sirs.

تحية طيبة وبعد ...

Subject: Results of Analysts Conference Held on 29 August 2022

الموضوع: نتائج مؤتمر المحللين المنعقد بتاريخ 29 أغسطس 2022

Pursuant to the provisions of Article No. (8-4-2) of Boursa Kuwait Rule Book & its last amendments, attached is the Disclosure of Material Information Form related to the above-mentioned subject and the presentation of Analysts' Conference for Q1 ended 31/07/2022 which was held on 29/08/2022.

بالإشارة إلى أحكام المادة (8-4-2) والواردة في كتاب قواعد بورصة الكويت وفق آخر تعديلاته، مرفق لكم نموذج الإفصاح عن المعلومات الجوهرية بشان الموضوع أعلاه، والعرض التقديمي الخاص بمؤتمر المحللين عن الربع الأول المنتهى في 2022/07/31 المنعقد بتاريخ 2022/08/29.

Sincerely Yours ...

وتفضلوا بقبول فائق التحية والتقدير ..

نواف ارحمه ارحمه- Nawaf Arhamah Arhamah الرئيس التنفيذي للاستر اتيجية والمالية- CSFO

\*Attachments:

The presentation of Analysts Conference for Q1 ended 31/07/2022

\* المرفقات:

\* نسخة إلى:

- العرض التقديمي لمؤتمر المحللين للربع الأول المنتهي في 2022/07/31

\* CC:

CMA - Disclosure Dep.

- السادة / هيئة أسواق المال - إدارة الإفصاح.





### شركة بوبيان للبتروكيماويات همسه BOUBYAN PETROCHEMICAL Co. (K.S.C.P)

# نموذج الإفصاح عن المعلومات الجوهرية (الملحق رقم 10)

Disclosure of Material Information Form (Appendix No.10)

Date: 29 August 2022

التاريخ: 29 أغسطس 2022

Name of the listed Company:

اسم الشركة المدرجة:

المعلومة الجوهرية:

Boubyan Petrochemical Co. (BPC) K.P.S.C

شركة بوبيان للبتروكيماويات (بوبيان ب) شمك

#### Material Information:

The Analysts' Conference for Q1 ended 31/07/2022 was

held on Monday 29/08/2022 at 1:00 PM where no

(بوبيان ب) وذلك يوم الاثنين الموافق 2022/08/29 في تمام الساعة عند مناه المساعة عند المناه المساعة المناه المساعة عند المناه المساعة المناه الم

الواحدة ظهراً، ولم يتم الكشف عن أي معلومات جوهرية خلال

material information was revealed during the conference.

أثر المعلومة الجوهرية على المركز المالي للشركة:

Significant Effect on the financial position of (BPC):

None

لا يوجد

المؤتمر.

نواف ارحمه ارحمه- Nawaf Arhamah Ārhamah الرئيس التنفيذي للاستر اتيجية والمالية- CSFO





Boubyan Petrochemical Company Investor Update - July 31st, 2022 results



## Boubyan Petrochemical Company - 1Q22/23 results

#### Business Highlights

- Distribution of interim dividend by Equate Group and strong performance of Boubyan's core and non-core investments led to a 261% QoQ bottom line growth during 1Q22/23.
- During the quarter, Boubyan exited a non-core investment and the resultant funds were applied in the repayment of borrowings.

#### Financial Highlights

- Boubyan reported net income of KWD 10.1 mn in 1Q22/23 compared to KWD 2.8 mn in 1Q21/22 (EPS of 19.45 fils in 1Q22/23 vs 5.45 fils in 1Q21/22).
- The investment portfolio value as of 1Q22/23 amounted to **KWD 412.2 mn**, where core investments (excluding Equate) accounted for 19.5% of the portfolio.















## Core Investments' Update (1/2)



- In 3Q21/22, EDU reported net income of KWD 2.01 mn, compared to KWD 1.88 mn during the same period last year.
- EDU's tuition revenues and gross profit increased as compared to the same period last year as the Ministry of Education permitted schools to return to offline learning and curbed the discount on tuition fees.



- EYAS reported net profit of KWD 1.91 mn in 3Q21/22 compared to a profit of KWD 2.94 mn in 3Q20/21.
- The decline in profit during the quarter was a result of a decline in number of students at Gulf University of Science & Technology (GUST). On the other hand, the development of the College of Engineering & Architecture is ongoing as scheduled and the new college is expected to start operating and generate revenue soon.



- Al Kout reported a significant growth of 165% and posted a net income of KWD 3.62 mn in 2Q22, compared to KWD 1.37 mn in 2Q21.
- The strong growth during the quarter was driven by a 61% surge in sales of Chlor Alkali as prices of caustic soda increased during the quarter.

## Core Investments' Update (2/2)



- In 1Q22, Nafais' net income reached KWD 2.95 mn from KWD 2.39 mn during the same period last year.
- The increase in profit was a result of an increase in revenue from tuition fees as schools returned to on-campus education and Ministry of Education curbed the discount on tuition fees which was in effect last year.



 Muna Noor reported net profit of OMR 0.17 mn during 1Q22/23, compared to a loss of OMR 0.35 mn during the same period last year. The Company's return to profitability was a result of growth in revenue and strong improvement in gross margin during the quarter.



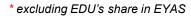
 Al Borg has reported a loss of SAR 10.4 mn during 2Q22 as compared to a profit of SAR 34.9 mn during the same period last year. The loss is due to delay in revenue from B2B segment as the new contracts were yet to be executed, as well as a one-time expense incurred during the period.

# Boubyan's investment portfolio reached KWD 412.2 mn as of 1Q22/23

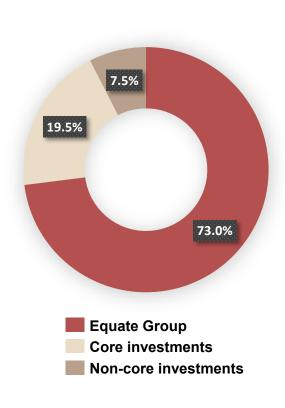
#### Amounts in KWD, millions

EQUATE Group	Ownership	Carrying Value
EQUATE	9.0%	181.8
The Kuwait Olefins Company (TKOC)	9.0%	119.2
EQUATE Group Total		301.0

Core Investments	Ownership	Carrying Value
EYAS	55.7%	17.9
Al Kout	54.2%	21.0
NAFAIS	21.1%	10.6
EDU *	83.1%	18.1
Muna Noor	100.0%	6.7
Al Borg	25.1%	5.8
Total Core Investments		80.2



Total Non-Core Investments	31.0
Total Investment Portfolio	412.2



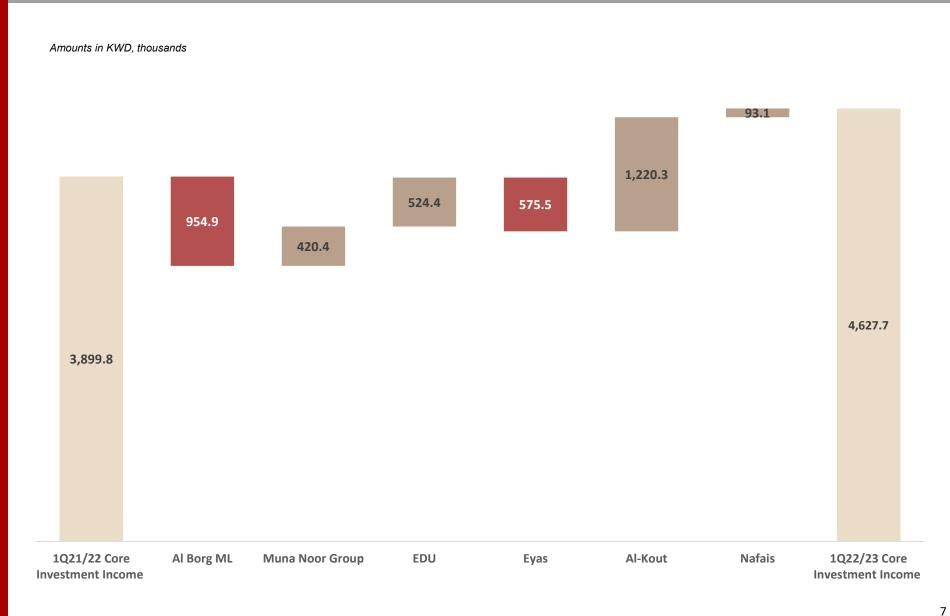
# Boubyan achieved net income of KWD 10.1 mn in 1Q22/23 compared to KWD 2.8 mn in 1Q21/22

KWD, thousands			EPS Contri	bution (fils)
Income	1Q22/23	1Q21/22	1Q22/23	1Q21/22
<b>Equate Group</b>	6,252.4	-	11.99	-
EDII	4 057 7	E22.4	2.02	4.00
EDU	1,057.7	533.4	2.03	
Eyas	1,062.6	1,638.0	2.04	3.18
Al Kout	1,960.6	740.3	3.76	
Nafais	664.9	571.8	1.28	
Muna Noor Group	134.0	(286.4)	0.26	,
Al Borg ML	(252.1)	702.7	(0.48)	
Total core investments income	4,627.7	3,899.8	8.87	7.56
Total non-core investments income	529.4	237.9	1.02	0.46
Realised FVTPL gains - Borouge shares	7.7	-	0.01	-
Intrerest and other Income	666.3	61.7	1.28	0.12
Foreign exchange gain	41.3	10.3	0.08	0.02
Total other income	715.3	72.0	1.37	0.14
Total income	12,124.8	4,209.8	23.25	8.16
Expenses				
Finance cost	(1.404.2)	(1,031.3)	(2.69)	(2.00)
G&A expenses	(262.8)	(205.5)	(0.50)	,
Staff expenses	(152.2)	(133.3)	(0.29)	` ,
Board & Govt. Fees / Taxes	(161.1)	(30.8)	(0.31)	,
Total expenses	(1,980.3)	(1,400.8)	(3.80)	(2.72)
Net income	10,144.4	2,808.9	19.45	5.45

#### Commentary

- Core investments' income increased to KWD 4.63 mn in 1Q22/23 from KWD 3.90 mn during the same period last year.
- Non-core investment income increased to KWD 0.53 mn in 1Q22/23 compared to KWD 0.24 mn in 1Q21/22. This is mainly due to an increase in profits reported by Kuwait Foundry (2Q22: KWD 1.79 mn, 2Q21: KWD 0.03 mn).
- Net income grew to KWD 10.14 mn in 1Q22/23 from KWD 2.81 mn in 1Q21/22 as a result of an increase in dividend income from Equate Group and growth in core & non-core investment income.

## Core Investment Income reached KWD 4.6 mn in 1Q22/23



### Q&A

## Thank you

