

شركة بوبيان للبتروكيماويات (شمسه BOUBYAN PETROCHEMICAL Co. (K.S.C.P)

Date: 06 Dec. 2021 Ref: L/019/ HT - NA التاريخ: 06 ديسمبر 2021 المرجع: L/019/ HT- NA

To: Boursa Kuwait

السادة / بورصة الكويت المحترمين

Dear Sirs,

تحية طيبة وبعد ...

Subject: Results of Analysts Conference Held on 06 Dec. 2021 الموضوع: نتائج مؤتمر المحللين المنعقد بتاريخ 06 ديسمبر 2021

Pursuant to the provisions of Article No. (8-4-2) of Boursa Kuwait Rule Book & its last amendments, attached is the Disclosure of Material Information Form related to the above-mentioned subject and the presentation of Analysts' Conference for Q2 ended 31/10/2021 which was held on 06/12/2021.

بالإشارة إلى أحكام المادة (8-4-2) والواردة في كتاب قواعد بورصة الكويت وفق آخر تعديلاته، مرفق لكم نموذج الإفصاح عن المعلومات الجوهرية بشان الموضوع أعلاه، والعرض التقديمي الخاص بمؤتمر المحللين عن الربع الثاني المنتبي في 2021/10/31 المنعقد بتاريخ 2021/12/06.

Sincerely Yours ...

وتفضلوا بقبول فائق التحية والتقدير..

Nawaf Arhamah Arhamah نواف ارحمه ارحمه

الرئيس التنفيذي للاستر اتيجية والمالية Chief Strategy and Finance Officer

*Attachments:

The presentation of Analysts Conference for Q2 ended 31/10/2021

* CC:

CMA - Disclosure Dep.



* المرفقات:

- العرض التقديمي لمؤتمر المحللين للربع الثاني المنتهي في 2021/10/31

* نسخة إلى:

- السادة / هيئة أسواق المال - إدارة الإفصاح.



شركة بوبيان للبتروكيماويات (شماله) BOUBYAN PETROCHEMICAL Co. (K.S.C.P)

نموذج الإفصاح عن المعلومات الجوهرية (الملحق رقم 11) Disclosure of Material Information Form (Appendix No.11)

التاريخ: 06 ديسمبر 2021 Date: 06 Dec. 2021

Name of the listed Company:

اسم الشركة المدرجة:

Boubyan Petrochemical Co. (BPC) K.P.S.C

شركة بوبيان للبتروكيماويات (بوبيان ب) شركة

Material Information:

None

The Analysts' Conference for Q2 ended 31/10/2021 was held on Monday 06/12/2021 at 1:00 PM where no material information was revealed during the conference.

المعلومة الجوهرية:

تم عقد مؤتمر المحللين للربع الثاني المنتهي في 2021/10/31 لشركة (بوبيان ب) وذلك يوم الاثنين الموافق 2021/12/06 في تمام الساعة الواحدة ظهراً، ولم يتم الكشف عن أي معلومات جوهرية خلال المؤتمر.

Significant Effect on the financial position of (BPC):

Significant Effect on the infancial position of (BFC).

أثر المعلومة الجوهرية على المركز المالي للشركة:

لا يوجد

نواف ارحمه ارحمه ارحمه دامه Nawaf Arhamah Arhamah الرئيس التنفيذي للاستر اتيجية والمالية





Boubyan Petrochemical Company Investor Update - October 31st, 2021 results



Boubyan Petrochemical Company – 2Q21/22 results

Business Highlights

• Despite lingering economic effects from the pandemic on some of Boubyan's core investments, Boubyan's bottom line grew by 9% YoY during 2Q21/22.

Financial Highlights

- Boubyan reported net income of KWD2.82mn in 2Q21/22 compared to KWD2.58mn in 2Q20/21 (EPS of 5.42 fils in 2Q21/22 vs 5.12 fils in 2Q20/21)
- The investment portfolio value reached KWD458.2mn as of 2Q21/22 where the core investments (excluding Equate) accounted for 21.4% of the portfolio

















Core Investments Updates



- In 4Q20/21, EDU reported a net income of KWD0.82mn, compared to KWD1.48mn during the same period last year.
- The decline in net income during the quarter was due to the Ministry of Education's decision to reduce school tuition fees by 25% for the 2nd half of the school calendar due to the pandemic.



- EYAS reported a net loss of KWD217K in 4Q20/21 compared to a profit of KWD355K in 4Q19/20.
- The net loss was due to a large advertisement campaign held during the quarter as well non-recurring provisions.



- In 2Q21, Nafais' net income surged to KWD2.0mn from KWD1.0mn during the same period last year.
- The strong growth was a result of a strong increase in revenues from medical services during the quarter.

Core Investments Updates



- Al Borg's strong bottom-line growth witnessed a slowdown as it reported a net income of SAR35.9mn in 3Q21, down from SAR55.6 in 3Q20. The main reason for the decline in profit is an increase G&A expenses, along with non-recurring provisions taken during the quarter.
- Al Borg continued to improve its regional performance during the quarter, as it witnessed revenue growth in KSA, UAE, Bahrain, and Oman



 AlKout reported net income of KWD1.72mn in 3Q21, compared to KWD1.02mn in 3Q20. The growth during the quarter was driven by an increase in sales of Chloralkali and industrial materials.



 Muna Noor's net losses reached OMR0.29mn as of 2Q21/22, compared to income of OMR0.26mn in 2Q20/21. Despite a healthy growth in sales, the cost of raw materials grew at a stronger rate, which led to the net losses during the quarter.

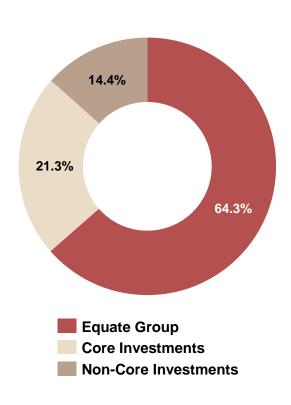
Boubyan's Investment Portfolio Reached KWD459mn as of 2Q21/22

Amounts in KWD, millions

EQUATE Group	Ownership	Carrying Value
EQUATE	9.0%	173.7
The Kuwait Olefins Company (TKOC)	9.0%	121.3
EQUATE Group Total		295.1

Core Investments	Ownership	Carrying Value
EDU	83.1%	27.4
EYAS	55.6%	24.3
Al Kout	54.2%	19.8
NAFAIS	21.1%	10.1
Muna Noor	100.0%	6.5
Al Borg	25.1%	5.9
Awazel	20.8%	4.0
Total Core Investments		97.9





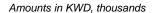
Boubyan achieved a net income of KWD2.8mn in 2Q21/22 compared to KWD2.6mn in 2Q20/21

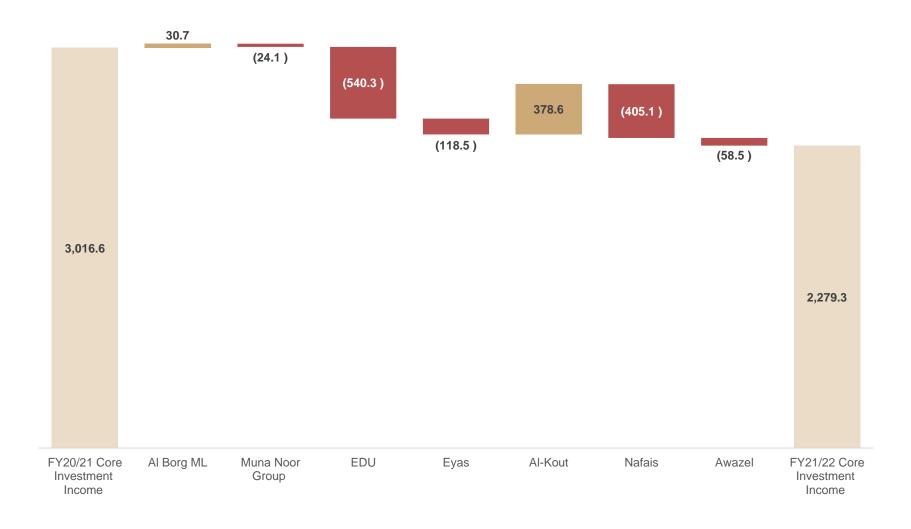
KWD, thousands			EPS Contribution (fils)	
Income	2Q21/22	2Q20/21	2Q21/22	2Q20/21
Al Kout	929.9	551.3	1.78	1.09
Al Borg ML	727.1	696.3	1.39	1.38
EDU	677.7	1,218.0	1.30	2.41
Nafais	220.1	625.2	0.42	1.24
Awazel	-	58.5	-	0.12
Eyas	(45.1)	73.4	(0.09)	0.15
Muna Noor Group	(230.4)	(206.2)	(0.44)	(0.41)
Total Core Investments Income	2,279.3	3,016.6	4.37	5.98
Total Non-Core Investments Income	(7.7)	(200.4)	(0.01)	(0.40)
Realized FVTPL gains – NIC shares	361.5	_	0.69	_
Realized FVTPL gains – UACC	890.7	-	1.71	-
Realized FVTPL gains – Others	12.1	-	0.02	-
Other Income	0.1	58.0	0.00	0.11
Foreign Exchange Gain	0.1	12.1	0.00	0.02
Total Other Income	1,264.5	70.1	2.42	0.14
Total Income	3,536.0	2,886.3	6.78	5.72
Expenses				
Finance Cost	(1,049.0)	(1,142.8)	(2.01)	(2.27)
G&A Expenses	(78.9)	(102.0)	(0.15)	(0.20)
Staff Expenses	(130.4)	(127.9)	(0.25)	(0.25)
Impairments	639.6	1,092.1	1.23	2.17
Board & Govt. Fees/Taxes	(92.8)	(21.5)	(0.18)	(0.04)
Total Expenses	(711.5)	(302.2)	(1.36)	(0.60)
Net Income	2,824.6	2,584.1	5.42	5.12

Commentary

- Core investments income declined to KWD2.3mn in 2Q20/21 from KWD3.0mn during the same period last year
- Net income grew to KWD2.8mn in 2Q21/22 from KWD2.6mn in 2Q20/21 as a result of realized FVTPL gains from exits during the quarter.
- We were unable to book any income for Awazel during the quarter due to lack of availability of their financial data.

Core Investment Income Shrank to KWD2.28m in 2Q21/22





Q&A

Thank you

