شركة الصناعات الهندسية الثقيلة وبناء السفن ش.م.ك (عامة)

Heavy Engineering Industries & Shipbuilding Co. K.S.C (Public)

Date: 16th May 2024 Reference: CM/AR/069/2024

التاريخ : 16 مايو 2024 اشارة : CM/AR/069/2024

To: Boursa Kuwait

Greetings.

#### Subject: Disclosure of material information Analyst conference 1<sup>st</sup> guarter for the financial year 2024:

Reference to Our disclosure dated 13/5/2024 & article No. (7-8) "Listed Company Obligations" of Boursa Kuwait rulebook.

conference was held on 16/5/2024 at 4:00 pm (local Time).

كما يرجى العلم بأنه لم يتم تداول أي معلومة جوهرية خلال Kindly note that no material information has been revealed during the conference.

will be published within 3 days from the conference date.

وتفضلوا بقبول وإفر التقدير والاحترام،،،

المحترمين

السادة / شركة بورصة الكوبت

تحية طيبة وبعد،،،

الموضوع: إفصاح عن معلومات جوهرية مؤتمر المحللين للربع الأول من السنة المالية 2024 :

بالإشارة إلى إفصاحنا المؤرخ في 2024/5/13، وإلى المادة (7-8) "إلتزامات الشركة المُدرجة" من كتاب قواعد البورصة.

نحيطكم علماً بأن مؤتمر المحللين قد إنعقد بتاريخ 2024/5/16 We would like to inform you that The Analyst في تمام الساعة 4:00 عصراً حسب التوقيت المحلي.

المؤتمر وعليه سوف يتم نشر محضر المؤتمر والعرض التقديمي خلال The Analyst conference transcript & presentation 3 أيام من تاريخ عقد المؤتمر.

مرزوق ناصر الخرافي

رئيس مجلس الإدارة Marzouk Naser Al-Kharafi Chairman



**Yours Sincerely** 

Tel: +965 24624000 Fax: +965 24830291 P.O.Box : 21998, Safat 13080, Kuwait Email : heisco@heisco.com Commercial Reg. No: 20735 Issued and Paid-Up Capital: KD 18,024,151.700 Authorized Capital: KD 22,000,000



#### نموذج الإفصاح عن المعلومات الجوهرية <u>Material Disclosure Form</u>

| Date  | 16 <sup>th</sup> May 2024   | 16 مايو 2024  | التاريخ   |
|---|---|---|---|
| Name of the<br>listed company   | Heavy Engineering Industries<br>& Shipbuilding Co. K.S.C.<br>(Public)   | شركة الصناعات الهندسية الثقيلة وبناء<br>السفن (ش.م.ك) عامة  | إسم الشركة<br>المدرجة                                   |
| Material<br>Information   | We would like to inform you<br>that The Analyst conference<br>was held on 16/5/2024 at<br>4:00 pm (local Time).<br>Kindly note that no material<br>information has been<br>revealed during the<br>conference.<br>The Analyst conference<br>transcript & presentation<br>will be published within 3<br>days from the conference<br>date. | نحيطكم علماً بأن مؤتمر المحللين قد<br>إنعقد بتاريخ 2024/5/16 في تمام<br>الساعة 4:00 عصراً حسب التوقيت<br>المحلي.<br>كما يرجى العلم بأنه لم يتم تداول أي<br>معلومة جوهرية خلال المؤتمر<br>وعليه سوف يتم نشر محضر المؤتمر<br>والعرض التقديمي خلال 3 أيام من تاريخ<br>عقد المؤتمر. | المعلومة الجو هرية                                      |
| Significant<br>Effect of the<br>material<br>information on<br>the financial<br>position of the<br>company | Not Applicable  | لا ينطبق  | أثر المعلومة<br>الجوهرية على<br>المركز المالي<br>للشركة |

Significant Effect on the financial position shall be mentioned if the material information can measure that effect, excluding the financial effect resulting from tenders or similar contracts.

يتم ذكر الأثر على المركز المالي في حال كانت المعلومة الجوهرية قابلة لقياس ذلك الأثر، ويستثنى الأثر المالي الناتج عن المناقصات و الممارسات وما يشبهها من عقود.

If a Listed Company, which is a member of a Group, disclosed some material information related to it and has Significant Effect on other listed companies' which are members of the same Group, the other companies' disclosure obligations are limited to disclosing the information and the financial effect occurring to that company itself.

إذا قامت شركة مدرجة من ضمن مجموعة بالإفصاح عن معلومة جوهرية تخصها ولها إنعكاس مؤثر على باقي الشركات المدرجة من ضمن المجموعة، فإن واجب الإفصاح على باقي الشركات المدرجة ذات العلاقة يقتصر على ذكر المعلومة والأثر المالي المترتب على تلك الشركة بعينها.



- de



شركة الصناعات الهندسية الثقيلة وبناء السفن ش.م.ك (عامة) HEAVY ENGINEERING INDUSTRIES & SHIPBUILDING CO. K.S.C (Public)



## 3M-2024 | Virtual Summit

## **INVESTOR PRESENTATION**

## Agenda

Page

| 1 | Disclaimer             | 3  |
|---|------------------------|----|
| 2 | Vision & Mission       | 4  |
| 3 | About HEISCO           | 5  |
| 4 | HEISCO's Strategy      | 6  |
| 5 | Performance Highlights | 8  |
| 6 | Financial Overview     | 9  |
| 7 | Appendix               | 11 |
| 8 | Q & A                  | 16 |

## Disclaimer

#### **FORWARD - LOOKING STATEMENTS**

This information set out in this presentation and provided in the discussion subsequent thereto does not constitute an offer or solicitation of an offer to buy or sell securities. It is solely for use as an investor presentation and is provided as information only. This presentation does not contain all the information that is material to an investor.

This presentation has been prepared by, and is the sole responsibility of, Heavy Engineering Industries and Shipbuilding Co. KSCP ("Group"). The information herein may be amended and supplemented and may not as such be relied upon for the purpose of entering into any transaction.

This document is furnished to you solely for your information. You may not reproduce it or redistribute it to any other person.

No person shall have any right of action against the Group or any other person in relation to the accuracy or completeness of the information contained in the presentation. Nothing in this presentation shall form the basis of any contract or commitment whatsoever.

No person is authorized to give any information or to make any representation not contained in and not consistent with this presentation, and if given or made such information or representation must not be relied upon as having been authorized by or on behalf of the Group.

This presentation does not disclose all the risks and other significant issues related to an investment in any securities/ transaction. Past performance indicative of future results. The Group is under no obligation to update or keep current the information contained herein.

This Presentation may contain forward -looking statements that involve assumptions, risks, and uncertainties. These statements may be identified by such word as "may", "plans", "expects", "believes" and similar expressions or by their context. The Group does not assume any obligation to update its views of such risks and uncertainties or to publicly announce the result of any revisions to the forward-looking statements made herein.

#### **ROUNDING ADJUSTMENTS**

Certain monetary amounts, percentages and other figures included on this presentation have been subject to rounding adjustments. Accordingly, figures shown as totals in certain tables or charts may not be the arithmetic aggregation of the figures that precede them, and figures expressed as percentages in the text may not total 100% or, as applicable, when aggregated, may not be the arithmetic aggregation of the percentage that precede them.



#### **HEISCO's Vision**

HEISCO will become the customer's first preferred Company for Shipbuilding, Ship Repair, Fabrication, Construction, Industrial Maintenance, Dredging and Offshore services inside Kuwait. HEISCO also aims to expand its business operations in Middle East and North Africa.

#### **HEISCO's Mission**

HEISCO aims to expand its business operations, focusing on countries such as Saudi Arabia, Qatar, Oman, Bahrain and Iraq. The company intends to identify potential business opportunities in these regions in the Oil & Gas, Refineries & Power sectors in Civil, Mechanical, Electrical & Instrumentation Construction and Fabrication Services

## **About HEISCO**

We are determined to provide complete service to our customers in Shipbuilding, Ship Repair, Fabrication, Construction, Industrial Maintenance, Dredging, and Offshore works. We are committed to achieving sustained growth by meeting our customers' schedules and quality requirements. We will provide value-added services at competitive prices by evolving efficient cost-control measures and regularly upgrading our resources.

#### HEISCO's wide ranging fields of activities and capabilities are performed through:

- Shipyard
- Oil & Gas Construction
- Industrial Maintenance
- Fabrication Services
- Trading
- Testing & Calibration
- Quality Control & Testing
- Scaffolding Services
- Galvanizing Plant
- Onshore & Offshore (through Gulf Dredging & General Contracting Co. K.S.C. (Closed) subsidiary company.
- Technical Specialized Manpower Supply (through HEISCO for Technical Specialized Manpower Supply Co. W.L.L. subsidiary Company)

HEISCO/Gulf Dredging has branches in Iraq and Kingdom of Saudi Arabia to expand its services and take advantage of emerging markets in the region.

#### **HEISCO's Strategy**



- Establishing a Private Limited Co for Engineering and Design in Chennai, India, to enhance our ability to support the group's expanding business activities and to serve various clients in the region. Currently, we are in the final stages of securing office premises and facilities.
- Finalized the site acquisition process to establish cutting-edge manufacturing and service facilities within Ras AI-Khair Industrial City, enabling us to capitalize on the promising opportunities available in Saudi Arabia.
- Enlisted the expertise of a seasoned consultant to secure Non-GBS Scaffolding Services PQ approval from Aramco, as part of our strategy to enhance and broaden our scaffolding business operations in Saudi Arabia. A storage yard is under construction at our project location to facilitate inspection by Aramco.
- Received approval in the In-plant Projects category from Aramco, allowing us to fully engage in direct bidding opportunities in KSA. Nonetheless, we aim to secure additional subcontracts as we continue to acclimate ourselves to the Saudi market.
- Our subsidiary, GD, has successfully acquired approvals from Aramco, NEOM, RedSea Global, and other pertinent authorities, granting it the capability to engage in direct bidding. GD now aims to broaden its business operations in KSA through strategic expansion initiatives.

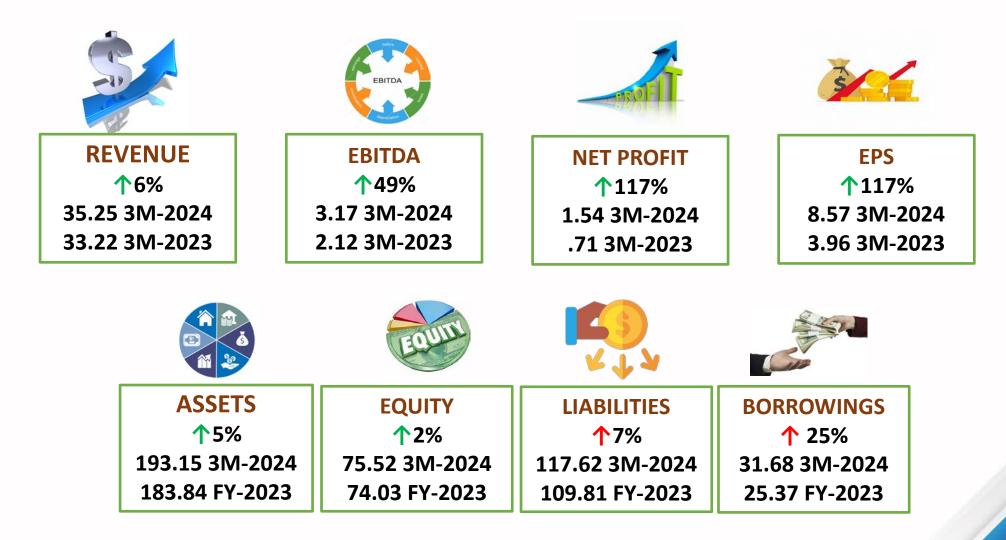
## **HEISCO's Strategy**



- We are devising strategies to broaden our business presence in Iraq, particularly in the promising oil sector, by engaging directly with clients and establishing partnerships with well-respected international contractors.
- Registered with Qatar Energy as a Project Preferred Manufacturer and plans to establish a branch / appoint a local agent to participate in direct bidding.
- Obtained BAPCO PQ approval for shutdown and routine maintenance services and plans to expand similar business activities in Bahrain.
- As per BAPCO's requirement, We intend to establish a workshop facility in Bahrain or find a suitable local company who can rent out its fabrication/ manufacturing facilities, provided we are awarded with a project.
- HEISCO and GD have registered with Oman Tender Board aiming to expand its business by developing a solid marketing strategy tailored to the clients' specific needs and preferences.
- Focuses on potential projects in Offshore and Marine Construction in the region and associating with suitable potential partners in the respective countries to strengthen our participation in tenders/bids.
- Aims to target potential markets in the Oil & Gas, Refineries & Power sector in Civil, Mechanical, Electrical & Instrumentation Construction and Fabrication services in Kuwait, Saudi Arabia, Qatar, Oman, Bahrain, and Iraq.

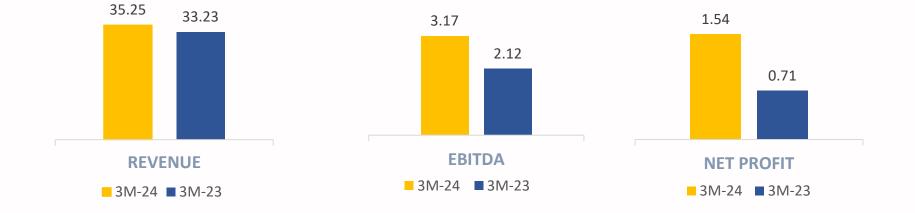
#### PERFORMANCE HIGHLIGHTS – CONSOLIDATED

**KD'** Million



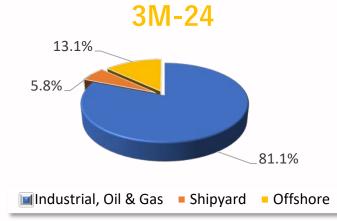
## FINANCIAL OVERVIEW – CONSOLIDATED

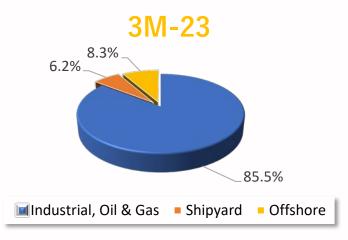
**KD'** Million



KD '000

| BUSINESS LINE         | Mar-24 | Mar-23 | Mar-24 | Mar-23 | % Change |
|-----------------------|--------|--------|--------|--------|----------|
| INDUSTRIAL, OIL & GAS | 28,598 | 28,420 | 81.1%  | 85.5%  | 0.6%     |
| SHIPYARD              | 2,033  | 2,056  | 5.8%   | 6.2%   | -1.1%    |
| OFFSHORE              | 4,621  | 2,748  | 13.1%  | 8.3%   | 68.2%    |
| TOTAL REVENUE         | 35,252 | 33,224 | 100%   | 100%   | 6.1%     |





#### COMMON SIZE ANALYSIS-STATEMENT OF INCOME - CONSOLIDATED

|  | Mar-24       | Mar-23       | Mar-24  | Mar-23  |
|--|--------------|--------------|---------|---------|
| Revenue  | 35,252,986   | 33,224,362   | 100.00% | 100.00% |
| Cost of sales  | (32,040,255) | (31,483,677) | -90.89% | -94.76% |
| Gross Profit   | 3,212,731    | 1,740,685    | 9.11%   | 5.24%   |
| Other income   | 99,640       | 146,405      | 0.28%   | 0.44%   |
| General and administrative expenses                    | (1,333,905)  | (907,406)    | -3.78%  | -2.73%  |
| Investment income / (loss)                             | (545)        | (582)        | 0.00%   | 0.00%   |
| Expected credit loss on financial assets (net)         | (11,688)     | 116,904      | -0.03%  | 0.35%   |
| Finance costs  | (352,823)    | (400,554)    | -1.00%  | -1.21%  |
| Foreign exchange gain/(loss)                           | (47,246)     | 48,856       | -0.13%  | 0.15%   |
| Profit before contribution to taxes                    | 1,566,164    | 744,308      | 4.44%   | 2.24%   |
| Contribution to Kuwait Foundation for Adv. of Sciences | (12,523)     | (6,625)      | -0.04%  | -0.02%  |
| National Labour Support Tax                            | (6,440)      | (17,437)     | -0.02%  | -0.05%  |
| Zakat expense  | (2,576)      | (6,975)      | -0.01%  | -0.02%  |
| Net profit for the period                              | 1,544,625    | 713,271      | 4.38%   | 2.15%   |

Earning per share (fils)

| 8.57 3.96 |
|-----------|
|-----------|

#### Financial Overview-Ratio Analysis

| PROFITABILITY        | Mar-24 | Mar-23 | CHANGE        | FY-23 |
|----------------------|--------|--------|---------------|-------|
| Gross Profit %       | 9.11%  | 5.24%  | <b>↑3.87%</b> | 7.92% |
| EBIT %               | 5.44%  | 3.45%  | <b>↑2.00%</b> | 6.42% |
| EBITDA %             | 8.99%  | 6.39%  | <b>↑2.60%</b> | 9.79% |
|                      |        |        |               |       |
| Net Profit Margin -% | 4.38%  | 2.15%  | <b>↑2.23%</b> | 4.84% |
| ROA                  | 0.83%  | 0.41%  | <b>个0.42%</b> | 3.95% |
| ROE                  | 2.05%  | 1.00%  | <b>个1.05%</b> | 9.61% |
|                      |        |        |               |       |
|                      | Mar 24 | Mar 22 | CHANCE        | EV_22 |

| LEVERAGE                       | Mar-24 | Mar-23 | CHANGE         | FY-23  |
|--------------------------------|--------|--------|----------------|--------|
| Total Debt % of Total Assets % | 16.40% | 20.96% | <b>↓-4.55%</b> | 13.80% |
| Debt to Equity                 | 1.56   | 1.49   | <b>个0.07%</b>  | 1.48   |
| Interest Coverage Ratio        | 5.44   | 2.86   | <b>个2.58%</b>  | 5.14   |

| LIQUIDITY                       | Mar-24 | Mar-23 | CHANGE | FY-23 |
|---------------------------------|--------|--------|--------|-------|
| Current Ratio                   | 1.18   | 1.25   | ↓-0.07 | 1.23  |
| Quick Ratio                     | 1.02   | 1.11   | ↓-0.09 | 1.07  |
| Working Capital to Total Assets | 0.09   | 0.12   | ↓-0.03 | 0.11  |

## **FINANCIAL POSITION / CASH FLOW - CONSOLIDATED**

#### Consolidated Statement of Financial Position as at 31 Mar 2024 Consolidated Statement of Cash Flow - 31 Mar 2023 **Kuwaiti Dinars Kuwaiti Dinars** 31-Mar-24 31-Mar-23 31-Mar-24 31-Mar-23 NON-CURRENT ASSETS 79,140,005 72,589,429 **PROFIT FROM OPERATIONS** 1,544,625 713,271 CURRENT ASSETS 114,016,831 104,977,037 CHANGES IN WORKING CAPITAL (2,765,947) 2,908,510 193,156,836 (1,221,322)177,566,466 3,621,781 **NET CASH GENERATED FROM OP ACTIVITIES** TOTAL ASSETS NON-CURRENT LIABILITIES 21,070,919 22,204,483 (2,084,723) (3, 539, 278)NET CASH USED IN FROM INVESTING ACTIVITIES 6,119,012 1,310,477 **CURRENT LIABILITIES** 96,556,788 84,015,824 NET CASH USED IN FROM FIN. ACTIVITIES 117,627,707 106,220,307 TOTAL LIABILITIES **INCREASE IN CASH & CASH EQUIVALENTS** 2,812,967 1,392,980 EQUITY 75,529,129 71,346,159 4,475,842 5,559,459 CASH & CASH EQUIV. AT BEGINNING OF PERIOD 193,156,836 177,566,466 7,288,809 6,952,439 TOTAL EQUITY AND LIABILITIES **CASH & CASH EQUIV. AT PERIOD END**

| ASSETS                        | Mar-24      | Mar-23      | FY-2023     | Mar-24  | Mar-23  | FY-2023 |
|-------------------------------|-------------|-------------|-------------|---------|---------|---------|
| Non Curent Assets             |             |             |             |         |         |         |
| Right–of-use-assets           | 1,669,252   | 352,447     | 1,898,896   | 0.86%   | 0.20%   | 1.03%   |
| Property, plant and equipment | 73,457,122  | 66,543,619  | 72,400,692  | 38.03%  | 37.48%  | 39.38%  |
| Investment securities         | 1,687,669   | 1,841,716   | 1,735,595   | 0.87%   | 1.04%   | 0.94%   |
| Trade and other receivables   | 2,325,962   | 3,851,647   | 1,414,684   | 1.20%   | 2.17%   | 0.77%   |
| Total Non-Current Assets      | 79,140,005  | 72,589,429  | 77,449,867  | 40.97%  | 40.88%  | 42.13%  |
| Current assets                |             |             |             |         |         |         |
| Inventories                   | 15,226,406  | 11,870,579  | 13,743,236  | 7.88%   | 6.69%   | 7.48%   |
| Contract assets               | 53,778,161  | 46,771,476  | 54,428,110  | 27.84%  | 26.34%  | 29.61%  |
| Trade and other receivables   | 37,334,916  | 39,181,834  | 33,356,024  | 19.33%  | 22.07%  | 18.14%  |
| Cash and bank balances        | 7,677,348   | 7,153,148   | 4,866,381   | 3.97%   | 4.03%   | 2.65%   |
| Total Current Assets          | 114,016,831 | 104,977,037 | 106,393,751 | 59.03%  | 59.12%  | 57.87%  |
|                               |             |             |             |         |         |         |
| TOTAL ASSETS                  | 193,156,836 | 177,566,466 | 183,843,618 | 100.00% | 100.00% | 100.00% |

#### COMMON SIZE ANALYSIS - STATEMENT OF FINANCIAL POSITION - CONSOLIDATED

| EQUITY AND LIABILITIES         | Mar-24      | Mar-23      | FY-2023     | Mar-24  | Mar-23  | FY-2023 |
|--------------------------------|-------------|-------------|-------------|---------|---------|---------|
| Equity                         |             |             |             |         |         |         |
| Share Capital                  | 18,024,152  | 18,024,152  | 18,024,152  | 9.33%   | 10.15%  | 9.80%   |
| Statutory reserve              | 10,946,089  | 10,946,089  | 10,946,089  | 5.67%   | 6.16%   | 5.95%   |
| General reserve                | 10,780,757  | 10,021,936  | 10,780,757  | 5.58%   | 5.64%   | 5.86%   |
| Investment revaluation reserve | 540,876     | 694,923     | 588,802     | 0.28%   | 0.39%   | 0.32%   |
| Retained earnings              | 35,233,519  | 31,655,859  | 33,689,023  | 18.24%  | 17.83%  | 18.32%  |
| Non-controlling interests      | 3,736       | 3,200       | 3,607       | 0.00%   | 0.00%   | 0.00%   |
| Total Equity                   | 75,529,129  | 71,346,159  | 74,032,430  | 39.10%  | 40.18%  | 40.27%  |
| Non-Current Liabilities        |             |             |             |         |         |         |
| Post employment benefits       | 17,916,888  | 18,275,911  | 19,752,216  | 9.28%   | 10.29%  | 10.74%  |
| Lease liabilities              | 909,148     | 213,310     | 914,301     | 0.47%   | 0.12%   | 0.50%   |
| Due to banks                   | 664,163     | 1,264,163   | 964,163     | 0.34%   | 0.71%   | 0.52%   |
| Trade and other payables       | 1,580,720   | 2,451,099   | 1,865,843   | 0.82%   | 1.38%   | 1.01%   |
| Total Non-Current Liabilities  | 21,070,919  | 22,204,483  | 23,496,523  | 10.91%  | 12.50%  | 12.78%  |
| Current liabilities            |             |             |             |         |         |         |
| Lease liabilities              | 858,206     | 97,959      | 858,206     | 0.44%   | 0.06%   | 0.47%   |
| Contract liabilities           | 303,705     | 311,707     | 266,335     | 0.16%   | 0.18%   | 0.14%   |
| Due to banks                   | 31,019,580  | 35,946,330  | 24,410,872  | 16.06%  | 20.24%  | 13.28%  |
| Due to a company               | -           | 1,419,426   | -           | 0.00%   | 0.80%   | 0.00%   |
| Trade and other payables       | 64,375,297  | 46,240,402  | 60,779,252  | 33.33%  | 26.04%  | 33.06%  |
| Total Current liabilities      | 96,556,788  | 84,015,824  | 86,314,665  | 49.99%  | 47.32%  | 46.95%  |
| Total liabilities              | 117,627,707 | 106,220,307 | 109,811,188 | 60.90%  | 59.82%  | 59.73%  |
| Total Equity and Liabilities   | 193,156,836 | 177,566,466 | 183,843,618 | 100.00% | 100.00% | 100.00% |





# THANK YOU



HEISCO - Shipyard - Shuwaikh Port P.O. Box 21998, Safat 13080, Kuwait Tel.: + 965 24624000 / 24835488 Fax : + 965 24830291 / 24624001

The deriver

FMT EFE

HEISCO - Oil & Gas - Mina Abdullah P.O. Box 10155, Shuaiba 65452, Kuwait Tel.: + 965 23253000 Fax : + 965 23262142 / 23253001

ريله السندن شريرات (عامة) 🏹 (HEAVY ENGINEERING INDUSTRIES & SHIPBUILDING CO.K.S.C. (PUBLIC)